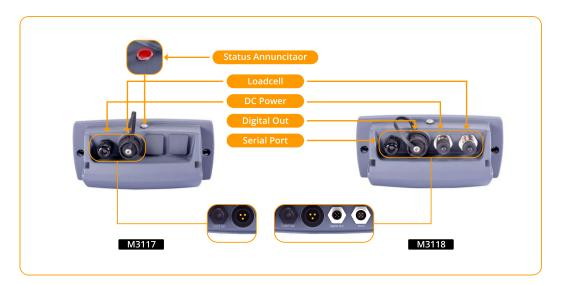


# M3117/ M3118 - IP65 Rechargeable Battery Back with Connectors



- NiMH 2500mAh capacity
- Support 22VDC to 28VDC power input
- LED Status Indicator
- ABS housing IP65

These R320 Series accessory boots are IP65 NiMH battery backs that make the R320 indicator into a rechargeable device. The features are:

- 10 x NiMH 'AA' cells, 2500mAh capacity total
- IP65 rated housings: Dust and watertight, increasing reliability and indicator lifetime
- Power supply operation is fully automatic, requiring only the connection of a plugpack power supply to initiate charging.

**M3117** - M3003 IP65 boot with 3 pin quadrant DC power connector, fitted with 12V NiMh 2.5AH, DC Quadrant charger and PG7 loadcell gland to suit R320 or D320.

M3118 - M3118 is the same as the M3117 but is also fitted with M12 serial and I/O connectors.

The battery charger supports a dual color (Red/Green) LED annunciator to show status.

Status Annunciator	Input Power	Output Power	Charging	Meaning
OFF	Not present	Battery <sup>1</sup>	No	Battery operation
GREEN	Present	Input	No	Ready
RED	Present	Input	Yes	Charging
FLASHING GREEN	Present	Input	No <sup>2</sup>	Fault <sup>3</sup>

#### Notes:

- 1. If battery is sufficiently charged.
- 2. It is necessary to remove then reconnect the input power before further charging will occur.
- 3. Refer to troubleshooting section for further information.

#### **Smart Weighing**



- While the plug-pack supply is disconnected and enough battery charge remains, the charger will automatically supply the output from battery power.
- To protect the battery pack, the charger will automatically disconnect the output when the battery is below a safe level.

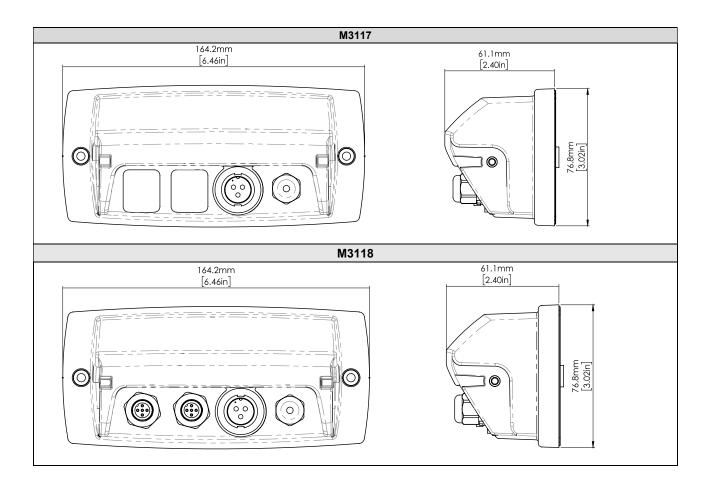
... now that's smart weighing

R300-758-100 Page 1



## **Specification Table**

	Battery Pack		
	M3117	M3118	
Required power supply	22VDC to 28VDC min. 18W		
Battery	10 cells (12V nominal), ≤2800mAh		
Typical charge time	<4 hours		
Battery life	>300 discharge-charge cycles typical		
Status LED	Dual color (Red/Green)		
Rear Connections	DC power input Loadcell (cable gland)	DC power input Loadcell (cable gland) M12 connection for digital out M12 connection for serial port	
Bower load antions (nurshaned congretaly)	A11004- Plug pack 24VDC 1.25A Waterproof Connector		
Power lead options (purchased separately)	A11005, A11006, A11007, A11008 - Input Plug AU, EU, US, UK		
Accessories	780185 - Internal Charger PCB		
Accessories	780162 - NiMH Battery Pack		
Case Materials	e Materials ABS		

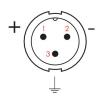


R300-758-100 Page 2



#### **Connector Pinouts**

### LTW DC Power Input Socket: Male (Indicator End)



Front view

1. DC+	Red
2. DC-	Black or Blue
3. Earth	Green

#### M12 Serial Port Plug: Female (Indicator End)



Red
Green
Black
White
Yellow

### M12 Digital Output Socket: Male (Indicator End)



1. COM+	Red
2. OUT1	Green
3. NC	-
4. OUT2	White
5. NC	-

Specifications are subject to variation for improvement without notice. Illustrations are indications only and variation may be evident between products

R300-758-100 Page 3